

Individual Report for Instructor Kochhar (26072-20203 : ECON-205 Principles of Macroeconomics (26072))

Project Title: Learning Experience Evaluations - Fall 2020

Courses Audience: 23 Responses Received: 3 Response Ratio: 13.04%

Report Comments

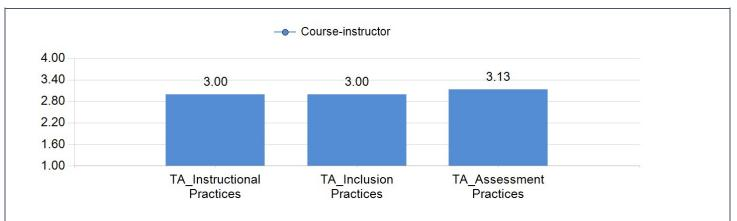
This semester's summary scores reflect a shift to online instruction.

Please download and save a PDF copy of this report

Creation Date: Friday, January 15, 2021

LEARNING EXPERIENCE SUBSCALE ANALYSIS FOR TEACHING ASSISTANT

Learning Experience Subscale Average Score for Teaching Assistant



| Competency | Course- instructor | Standard Deviation |
|----------------------------|-----------------------|-----------------------|
| TA_Instructional Practices | 3.00 | +/-0.00 |
| TA_Inclusion Practices | 3.00 | +/-0.00 |
| TA_Assessment Practices | 3.13 | +/-0.35 |

TA_INSTRUCTIONAL PRACTICES

| | Ν | Mean | Std. Deviation |
|---|---|------|----------------|
| The teaching assistant carefully explained difficult concepts, methods, and subject matter | 2 | 3.00 | 0.00 |
| The teaching assistant encouraged questioning and discussion of course topics from the students | 2 | 3.00 | 0.00 |
| The teaching assistant encouraged me to do my best work. | 2 | 3.00 | 0.00 |

TA_INCLUSION PRACTICES

| | Ν | Mean | Std. Deviation |
|--|---|------|----------------|
| The teaching assistant used a variety of teaching approaches to meet the needs of all students. | 2 | 3.00 | 0.00 |
| The teaching assistant was receptive to the expression of diverse student viewpoints. | 2 | 3.00 | 0.00 |
| The teaching assistant demonstrated sensitivity to students' needs and diverse life experiences. | 2 | 3.00 | 0.00 |
| The course materials included diverse perspectives OR applications to diverse populations. | 2 | 3.00 | 0.00 |

TA_ASSESSMENT PRACTICES

| | Ν | Mean | Std. Deviation |
|--|---|------|----------------|
| The assessments/assignments reflected what was covered in the course | 2 | 3.00 | 0.00 |
| The grades I have received thus far reflect the QUALITY of my performance in the course. | 2 | 3.50 | 0.71 |
| The criteria for good performance on the assignments or assessments were clearly communicated. | 2 | 3.00 | 0.00 |
| The teaching assistant's evaluation of my performances was constructive. | 2 | 3.00 | 0.00 |

LEARNING EXPERIENCE SUBSCALE ANALYSIS FOR TA: INSTRUCTIONAL PRACTICES

TA_INSTRUCTIONAL PRACTICES

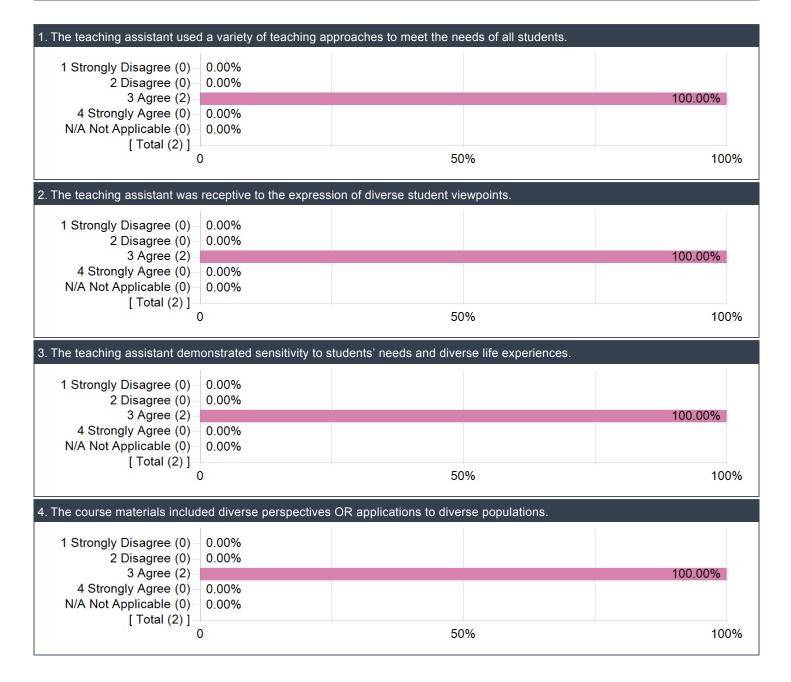
| | Ν | Mean | Std. Deviation |
|---|---|------|----------------|
| The teaching assistant carefully explained difficult concepts, methods, and subject matter | 2 | 3.00 | 0.00 |
| The teaching assistant encouraged questioning and discussion of course topics from the students | 2 | 3.00 | 0.00 |
| The teaching assistant encouraged me to do my best work. | 2 | 3.00 | 0.00 |

| 1. The teaching assistant care | efully explained difficult c | oncepts, methods, and s | ubject matter | | |
|---|----------------------------------|---------------------------|------------------------|---|----|
| 1 Strongly Disagree (0) – 2 Disagree (0) – 3 Agree (2) – 4 Strongly Agree (0) – N/A Not Applicable (0) – | 0.00% 0.00% | | | /////////////////////////////////////// | |
| [Total (2)] - | 0 | 50 |)% | 100 | 0% |
| | | | | | |
| 2. The teaching assistant enc | ouraged questioning and | d discussion of course to | pics from the students | | |
| 1 Strongly Disagree (0) 2 Disagree (0) 3 Agree (2) 4 Strongly Agree (0) N/A Not Applicable (0) [Total (2)] | 0.00% 0.00% 0.00% 0.00% | 50 |)% | 100 | 0% |
| 3. The teaching assistant enc | ouraged me to do my be | st work. | | | |
| 1 Strongly Disagree (0) – 2 Disagree (0) – 3 Agree (2) – 4 Strongly Agree (0) – N/A Not Applicable (0) – [Total (2)] – | 0.00% 0.00% 0.00% 0.00% | | | /////////////////////////////////////// | |
| [| 0 | 50 | 0% | 100 | 0% |

LEARNING EXPERIENCE SUBSCALE ANALYSIS FOR TA: INCLUSION PRACTICES

TA INCLUSION PRACTICES


| | Ν | Mean | Std. Deviation |
|--|---|------|----------------|
| The teaching assistant used a variety of teaching approaches to meet the needs of all students. | 2 | 3.00 | 0.00 |
| The teaching assistant was receptive to the expression of diverse student viewpoints. | 2 | 3.00 | 0.00 |
| The teaching assistant demonstrated sensitivity to students' needs and diverse life experiences. | 2 | 3.00 | 0.00 |
| The course materials included diverse perspectives OR applications to diverse populations. | 2 | 3.00 | 0.00 |



LEARNING EXPERIENCE SUBSCALE ANALYSIS FOR TA: ASSESSMENT PRACTICES

TA_ASSESSMENT PRACTICES

| | Ν | Mean | Std. Deviation |
|--|---|------|----------------|
| The assessments/assignments reflected what was covered in the course | 2 | 3.00 | 0.00 |
| The grades I have received thus far reflect the QUALITY of my performance in the course. | 2 | 3.50 | 0.71 |
| The criteria for good performance on the assignments or assessments were clearly communicated. | 2 | 3.00 | 0.00 |
| The teaching assistant's evaluation of my performances was constructive. | 2 | 3.00 | 0.00 |

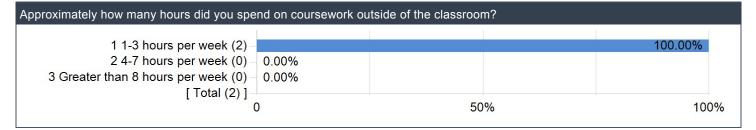


STUDENT ENGAGEMENT ANALYSIS

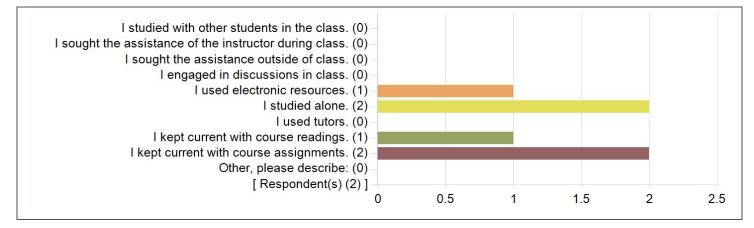
Number of TA Interactions Outside of Class

| A: Approximately how many times did you interact with teaching assistant Rajat Ko ours). | chhar outside of class? (e.g. | , via email, office |
|--|--------------------------------------|---------------------|
| 1 1-3 times during the semester (0) 0.00% 2 4-7 times during the semester (0) 0.00% 3 Greater than 7 times during the semester (0) 0.00% | | |
| 4 I did not interact with the instructor outside of class (2) | | 100.00% |
| [Total (2)] 0 | 50% | 100% |

Approximately how many hours did you spend on coursework outside of the classroom?



In what ways have you participated in your learning for this course? (Please select all that apply.)



Please describe the MOST valuable aspect(s) of this course.

Comments

We always went over our homework and exams so I knew exactly what I did wrong and could work on it in the future.

Going over the problem sets was helpful because I knew what I did wrong.

Please describe the LEAST valuable aspect(s) of this course.

Comments

None.